OVERVIEW OF SQL DIAGNOSTIC MANAGER FOR MYSQL

TABLE OF CONTENTS

TΑ	BLE (OF CONTENTS				
1	SUMMARY					
2	INTRODUCTION					
3	AGENTLESS MONITORING					
4	CUSTOMIZATION					
5	COMPARISON WITH OTHER MONITORING TOOLS					
6	CLOUD READINESS					
7	BEN	BENEFITS OF SQL DIAGNOSTIC MANAGER FOR MYSQL				
	7.1	FIND PROBLEMATIC SQL QUERIES				
	7.2	MONITOR AND ANALYZE SQL QUERIES				
	7.3	MONITOR AMAZON RDS AND ITS OPERATING SYSTEM				
	7.4	VIEW AND UNDERSTAND TRENDS BY ANALYZING HISTORICAL DATA				
	7.5	FAST STARTUP TIME TO START MONITORING				
	7.6	REAL-TIME MONITORING				
	7.7	DISPLAY DASHBOARD OVERVIEW				
	7.8	COMPARE LARGE NUMBER OF SERVERS SIDE-BY-SIDE				
	7.9	MONITOR ERROR LOGS				
	7.10	MONITOR DEADLOCKS				
	7.11	VIEW DISK METRICS				
	7.12	CONFIGURE SERVERS				
	7.13	CREATE CUSTOM SQL OBJECTS				
	7.14	FIX PROBLEMS PROACTIVELY WITH HUNDREDS OF MONITORS				
	7.15	USE ADVISOR RULES				
	7.16	AUTOMATE ADVISOR RULES TO INCREASE PRODUCTIVITY				
	7.17	RECEIVE PROACTIVE ALERTS				
8	CON	NCLUSION				

1. SUMMARY

In April 2018, IDERA's parent company Idera, Inc. acquired Webyog. Since then, IDERA has incorporated Webyog's MySQL monitoring tool 'Monyog' into its product portfolio and rebranded it as 'SQL Diagnostic Manager for MySQL'.

The MySQL and MariaDB database systems are rapidly becoming the de-facto choice for traditional enterprises as well as pioneering Web 2.0 companies. Webyog has been consistently delivering powerful tools exclusively on the MySQL and MariaDB platform for the last 15 years.

While the adoption rate of MySQL and MariaDB continues to grow in momentum, it poses some unique challenges for traditional database administrators and their organizations. Some of these challenges are:

- Find problematic SQL queries
- Analyze MySQL and MariaDB performance data collected over a period
- Ensure availability of critical MySQL and MariaDB systems
- Keep the systems well-tuned
- Get proactive alerts before problems start surfacing
- Identify problems quickly
- Monitor MySQL and MariaDB server health continuously
- Profile queries
- Protect critical systems

SQL Diagnostic Manager for MySQL enables database administrators to meet these challenges. It could help database administrators working for large organizations who have deployed hundreds of MySQL and MariaDB servers. It could also help database administrators working for small organizations with only a handful of MySQL and MariaDB servers. It is designed to scale resources related database administration by providing a unified view of the health, security, performance, and availability of the entire MySQL and MariaDB server environment. The solution brief explores SQL Diagnostic Manager for MySQL in detail and explains how to leverage it as a 'database administrator in a box'.

2. INTRODUCTION

SQL Diagnostic Manager for MySQL is a 'database administrator in a box' for MySQL and MariaDB that enables database administrators to manage more database servers, tune their database servers, and find and fix problems with their database applications before they become serious problems and costly outages. It proactively monitors enterprise database environments. It provides expert advice on how even those who are new to MySQL and MariaDB can tighten security, optimize performance and reduce downtime of their MySQL and MariaDB powered systems.

3. AGENTLESS MONITORING

Unlike other monitoring and advisory tools for MySQL and MariaDB, SQL Diagnostic Manager for MySQL does not require installing monitoring agents on each MySQL and MariaDB server. Installing and maintaining monitoring agents can be a complex administration task by itself.

SQL Diagnostic Manager for MySQL uses a standard MySQL connection for monitoring. To collect data for the operating system from remote database servers, it uses secure shell (SSH) on Linux systems. SQL Diagnostic Manager for MySQL also supports secure shell (SSH) tunneling to connect to database servers. The connection feature means that it collects all monitoring data by using remote connections. The collection feature is a considerable advantage that sets it apart from all other monitoring and advisory tools for MySQL and MariaDB.

FIG TAGS		ONS ADVANCED	
MYSQL HOST			MYSQL PORT
127.0.0.1			3306
JSERNAME		PASSWORD	
root		•••••	
SSH Tunnel	~	SSH PORT	SSH USERNAME
192.168.1.1		22	root
102.100.111			
AUTH TYPE		SSH PASSWORD	
Password	~	•••••	TEST

Figure 1: The Config web page to configure the connection to each database server without the need to install monitoring agents.

4. CUSTOMIZATION

Each of the included Advisor Rules enables database administrators to customize the thresholds that are acceptable for a specific MySQL and MariaDB server. For example, a database administrator using the included Advisor Rule 'MySQL Key Cache Has Sub-Optimal Hit Ratio' may use lower threshold values for their database servers running online transaction processing (OLTP) applications, while using higher thresholds for online analytical processing (OLAP) applications.

The entire application logic of SQL Diagnostic Manager for MySQL consists of JavaScript Objects that are parsed and executed by the embedded JavaScript Runtime of SQL Diagnostic Manager for MySQL. These JavaScript Objects are available with SQL Diagnostic Manager for MySQL as source code. The access to JavaScript Objects means that it is possible to add new monitors, modify existing monitors, and disable some of the predefined monitors that are included with SQL Diagnostic Manager for MySQL.

5. COMPARISON WITH OTHER MONITORING TOOLS

	SQL Diagnostic Manager for MySQL	Other monitoring tools
Optimize server configuration file 'my.cnf' and the server initialization file 'my.ini'	Using slow query logs, general query logs, MySQL Proxy application, and by sniffing process list	Using MySQL Proxy application and connectors not publicly available
Identify problematic SQL queries	Using slow query logs, general query logs, MySQL Proxy application, and by sniffing process list	Using MySQL Proxy application and connectors not publicly available
All components included with base price	Yes	No
Agentless monitoring	Yes	No (need to install agents on each server)
Licensing	Perpetual	Subscription
Customization	Fully (using JavaScript and the Object Model)	Limited
Low footprint	Yes (with embedded web server and database)	No (bloatware; need to install multiple agents, web servers, and runtimes)

Simple installation	Yes	No
Zero maintenance	Yes	No
Modern and intuitive and web interface	Yes (using asynchronous JavaScript and XML (AJAX))	No (using classic technologies)
No annoying web page refreshes	Yes (even with real-time charting)	No (full refreshes during updates)
Identify deadlocks	Yes	No
Monitor MySQL error logs	Yes	No
Maintain server configuration and tracking changes made to server initialization file 'my.ini'	Yes	No
Snapshot of disk space used by MySQL objects.	Yes	No
User-defined queries that can monitor MySQL	Yes	No

6. CLOUD READINESS

SQL Diagnostic Manager for MySQL is ready for the cloud by design. It requires no agents to be installed on the MySQL and MariaDB servers. Consequently, it can monitor MySQL and MariaDB instances running in the cloud. Add and remove database servers with just a single click of a mouse button. According to our internal benchmark reports, a single instance of SQL Diagnostic Manager for MySQL can monitor more than 500 MySQL and MariaDB servers (even at collection intervals of 1 second) effortlessly. SQL Diagnostic Manager for MySQL is a perfect match for monitoring MySQL and MariaDB databases in the cloud.

7. BENEFITS OF SQL DIAGNOSTIC MANAGER FOR MYSQL

SQL Diagnostic Manager for MySQL is designed to enable organizations to scale their existing resources for database administration. It provides a single, consolidated view of the health, security, performance, and availability of all MySQL or MariaDB servers in the environment. It proactively monitors all MySQL or MariaDB servers using a set of predefined expert monitors. It identifies and alerts database administrators

of problems, security vulnerabilities, and tuning opportunities such that they can be acted upon well in advance of a problem and an outage.

7.1 FIND PROBLEMATIC SQL QUERIES

MySQL and MariaDB currently lack advanced tools for profiling SQL queries (such as SQL Profiler of Microsoft' SQL Server). While other monitoring tools for MySQL and MariaDB provide monitoring and advisory information on various system metrics, they do not pinpoint the problematic SQL queries. No amount of hardware upgrades and tuning of the parameters in the database server configuration file 'my.cnf' and the database server initialization file 'my.ini' can match the performance gains that are achievable when identifying and rewriting problematic queries and creating appropriate indexes.

SQL Diagnostic Manager for MySQL finds problematic SQL queries by

- Querying the MySQL Proxy application that clients and applications are configured to connect through
- Analyzing slow query logs
- Analyzing general query logs
- Issuing the SHOW PROCESSLIST statement at regular intervals
- Utilizing Performance Schema tables

Additionally, export the reports created by the above methods as comma-separated values (CSV) files. The export functionality means that it is possible to further customize the report using a spreadsheet and by directly importing the comma-separated values (CSV) output into a MySQL and MariaDB table for further analysis.

7.2 MONITOR AND ANALYZE SQL QUERIES

Identifying problematic SQL queries (that is, by looking at slow query logs, general query logs, the Performance Schema feature, the SHOW PROCESSLIST statement, and the MySQL Proxy application) is important. However, this analysis is usually performed well after the problematic SQL queries executed. Consequently, real-time notifications for long-running queries are needed. SQL Diagnostic Manager for MySQL continuously monitors SQL queries in real-time. It sends notifications (via email, simple network management protocol (SNMP), the collaboration platform Slack, the incident response platform PagerDuty, and the messaging logging standard syslog) for SQL queries that take more than a specified amount of time to execute. It is also possible to specify an option to automatically kill such queries.

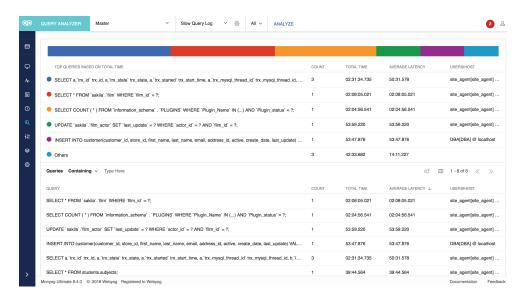


Figure 2: The Query Analyzer web page that displays the Slow Query Log option.

7.3 MONITOR AMAZON RDS AND ITS OPERATING SYSTEM

SQL Diagnostic Manager for MySQL provides monitoring capabilities for Amazon RDS for MySQL, MariaDB, and Amazon Aurora and its operating system. It uses the application programming interface (API) of Amazon CloudWatch. It uses the different metrics for the operating system that are available with the application programming interface (API) to fetch and display the data. All of the operating system monitors for Amazon RDS are shown under the monitor RDS/Aurora Instance Metrics group in the Monitors page. The corresponding charts are available on the Dashboard page. Just enable system metric for the Amazon RDS Aurora instance to see the data for the operating system.

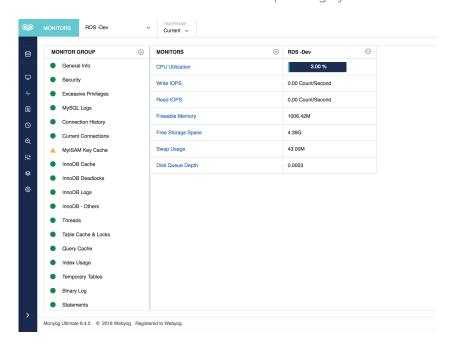


Figure 3: The Monitors web page that displays data for an instance of Amazon RDS.

7.4 VIEW AND UNDERSTAND TRENDS BY ANALYZING HISTORICAL DATA

Configure the time duration for storing the data collected by SQL Diagnostic Manager for MySQL. It stores the data in a high-performance database (that is, the embedded relational database management system SQLite). By analyzing historical data, quickly obtain answers to questions like:

- How many times and when did database servers go down during the last six months?
 connect through
- Which day of the week has maximum database activity?
- How many time and when were logins attempted with incorrect passwords yesterday?

Sudden changes in performance parameters and problems (such as due to a change of application) will also be visible immediately.

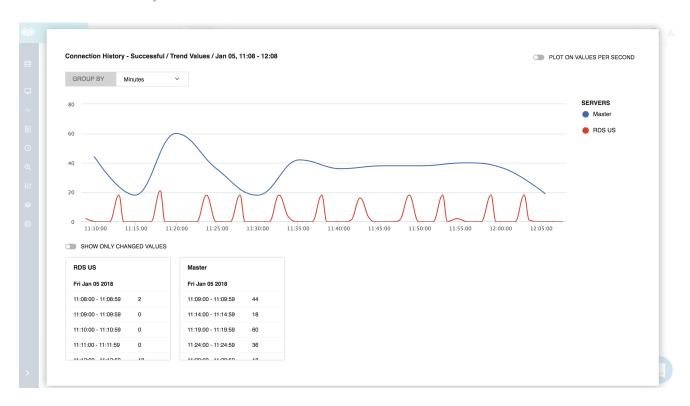


Figure 4: A graph that displays historical data for two different database servers. It shows that the load on the database server 'Master' is high at 60% around 11:20 hours.

SQL Diagnostic Manager for MySQL provides trend graph analysis that makes it easy to compare the state and performance of multiple database servers in a single chart. Group an important single metric from different database servers into a single unified chart. Visually analyze a metric across database servers at various points in time.

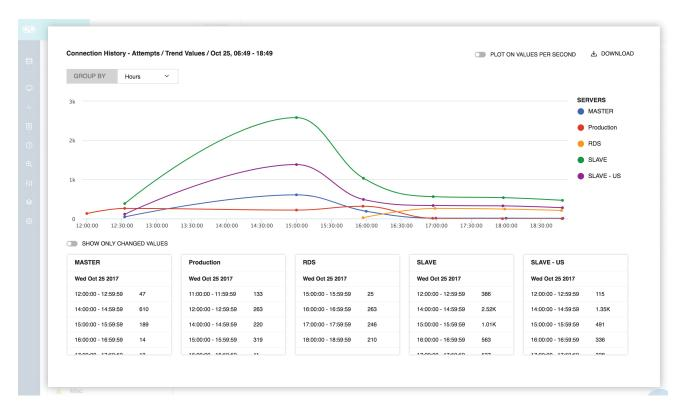


Figure 5: A graph that displays historical data for different database servers.

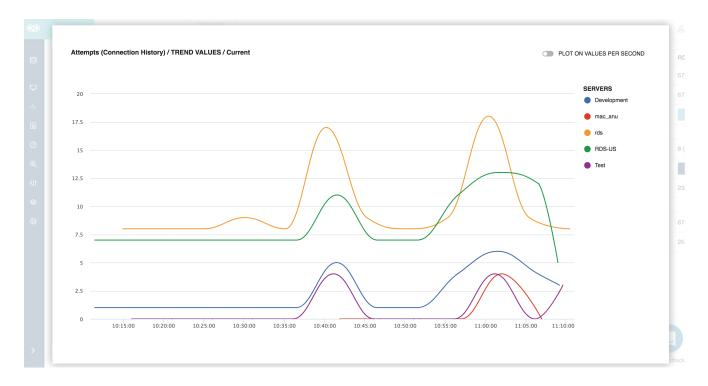


Figure 6: A graph that displays current metrics for different database servers.

7.5 FAST STARTUP TIME TO START MONITORING

Database administrators can start monitoring MySQL and MariaDB servers in less than a single minute. The unique architecture and low-footprint of SQL Diagnostic Manager for MySQL enable database administrators to install and configure all of the components that are required for monitoring MySQL and MariaDB servers very quickly.

The fast startup time is in sharp contrast with other monitoring and advisory tools for MySQL and MariaDB. Before database administrators can even start monitoring MySQL and MariaDB servers, such tools require installing agents, web servers, multiple language runtimes, and more.

7.6 REAL-TIME MONITORING

The Real-Time feature enables database administrations to know what is happening to MySQL and MariaDB servers without delay. With a single click of a mouse button, obtain critical data (such as the top 200 SQL queries, slow SQL queries, locked and locking SQL queries, along with the most active users, hosts, databases, and tables). There is no need to enable slow query logs and general query logs. SQL Diagnostic Manager for MySQL records the data in sessions, and saves the sessions for later analysis.

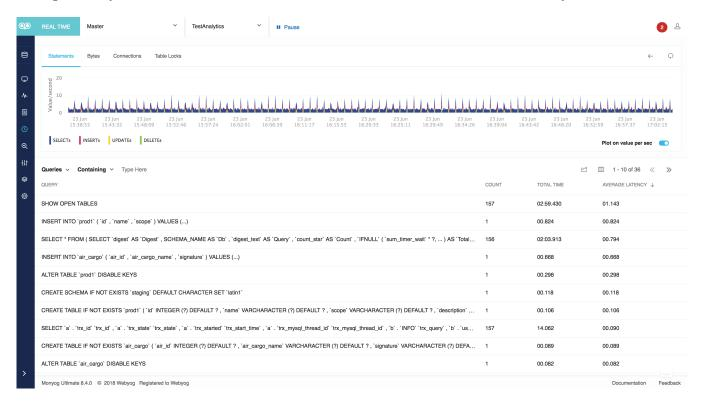


Figure 7: The Real Time page.

7.7 DISPLAY DASHBOARD OVERVIEW

One of the most significant challenges database administrators face is managing an ever-growing number of database servers and databases. Regardless of the size of the database environment, each database server requires specific attention when it comes to necessary administration, security, performance monitoring, and availability. To provide database administrators for MySQL and MariaDB with a proactive advantage, SQL Diagnostic Manager for MySQL provides the Dashboard web page feature. It lets database administrators determine the cause of a performance spike by zooming in on it and viewing the SQL queries for the time frame of the spike. The design of the dashboard is such that database administrators easily understand the complete security, availability, and performance of all of their MySQL or MariaDB servers in a single place, all from a modern and intuitive web interface based on asynchronous JavaScript and XML (AJAX)

Unlike other monitoring tools for MySQL and MariaDB that use annoying web page refreshes for real-time charting, SQL Diagnostic Manager for MySQL uses charts based on JavaScript to ensure the display of true real-time charts.

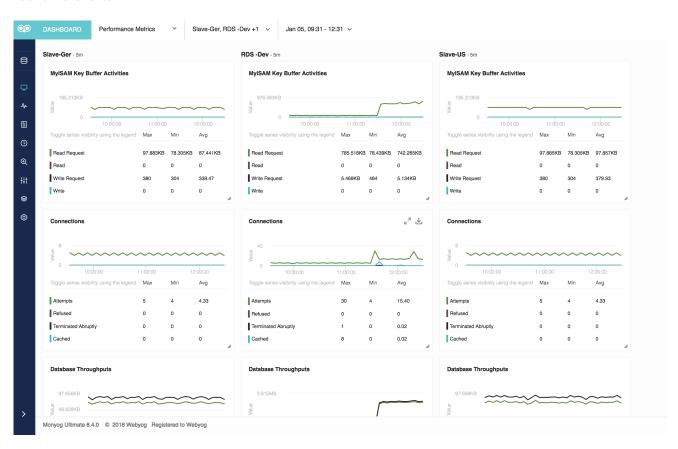


Figure 8: The Dashboard web page that displays the Performance Metrics option.

7.8 COMPARE LARGE NUMBER OF SERVERS SIDE-BY-SIDE

The Enterprise Dashboard feature shows real-time charts of all critical metrics. It provides a consolidated view of the availability and performance of all MySQL or MariaDB servers. From these real-time charts, instantly determine:

- The availability status of all database servers
- Essential operating system metrics that may be affecting database servers
- Which database servers need attention
- Where and how they need to spend their limited time

It is not rare to find database administrators who monitor hundreds of database servers. With SQL Diagnostic Manager for MySQL, managing a large number of database servers is easy. With tagging, categorize database servers into logical groups. Monitor a large number of database servers using a single instance of SQL Diagnostic Manager for MySQL.

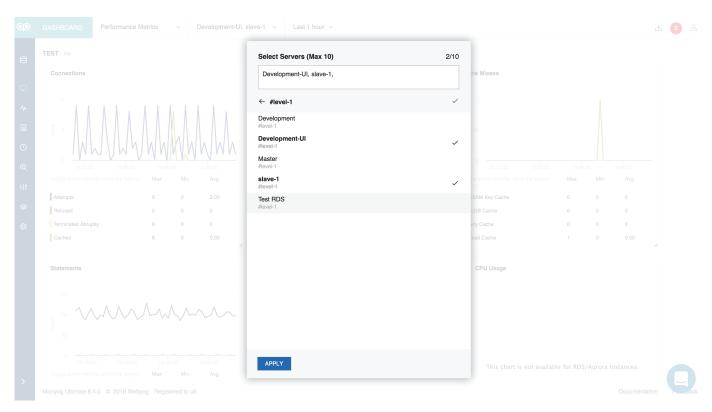


Figure 9: The Select Servers page.

7.9 MONITOR ERROR LOGS

Monitoring MySQL error logs is critical for any database administrator. SQL Diagnostic Manager for MySQL is the first monitoring tool for MySQL and MariaDB to monitor MySQL error logs. It sends notifications over simple mail transfer protocol (SMTP) and simple network management protocol (SNMP) for error log events that require attention.

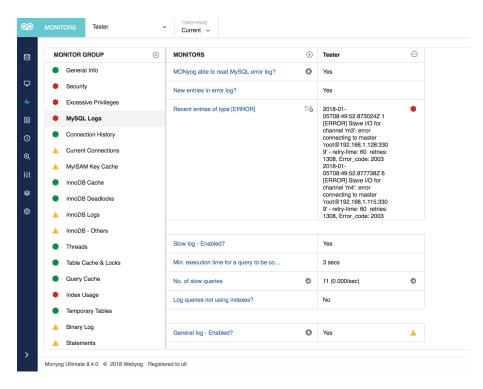


Figure 10: The Monitors web page that displays the MySQL Logs.

7.10 MONITOR DEADLOCKS

SQL Diagnostic Manager for MySQL monitors MySQL and MariaDB servers for deadlocks and optionally sends alerts immediately in the form of emails and simple network management protocol (SNMP) traps. In addition to detecting deadlocks, it also provides data on the latest deadlock found.

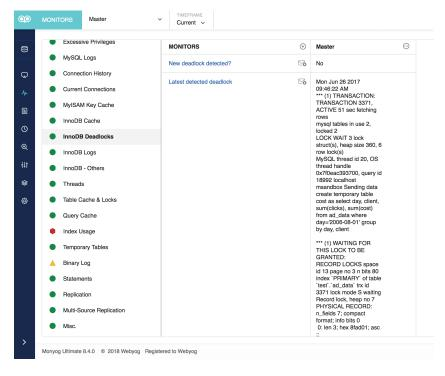


Figure 11: The Monitors web page that displays data for the InnoDB Deadlocks.

7.11 VIEW DISK METRICS

The Disk Space Usage Analyzer feature displays the size of data and the size of indexes of the databases on the servers. It also displays a graphical chart to identify the largest databases quickly. It also allows to drill down to the table level.

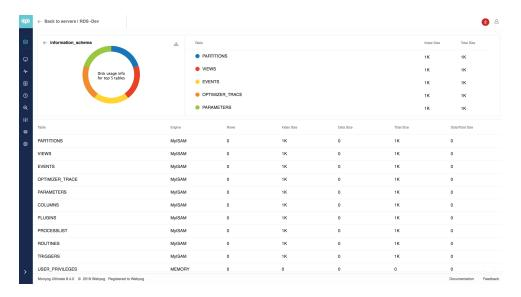


Figure 12: The Disk Space Usage Analyzer.

7.12 CONFIGURE SERVERS

Maintaining and tracking changes to the configuration of MySQL and MariaDB servers is vital for the maintenance of the database servers. The Server Config feature compares the configurations of multiple database servers side-by-side, with all changes highlighted. The Server Config feature also tracks changes to the configuration files of database servers over a period to have full control of what goes into those files and the impact they have on the database servers.

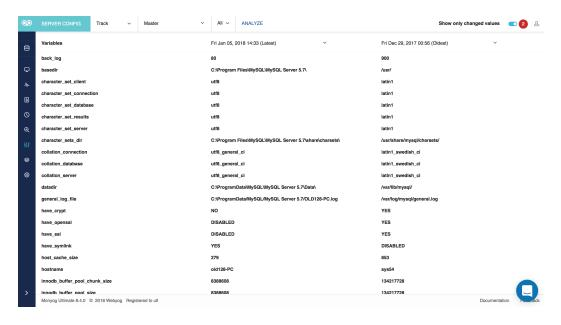


Figure 13: The Server Config web page displaying the Track option.

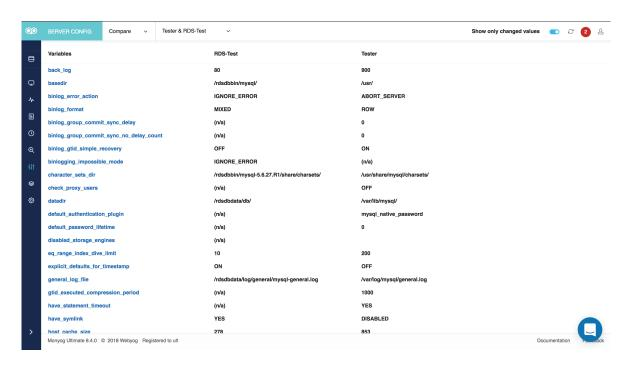


Figure 14: The Server Config web page displays the Compare option.

7.13 CREATE CUSTOM SQL OBJECTS

Instead of monitoring MySQL and MariaDB servers by writing SQL queries, create Custom SQL Objects. Custom SQL Objects return an array of MySQL rows. SQL Diagnostic Manager for MySQL exposes these rows as a JavaScript array, monitors it, and references it like any SQL Diagnostic Manager for MySQL object.

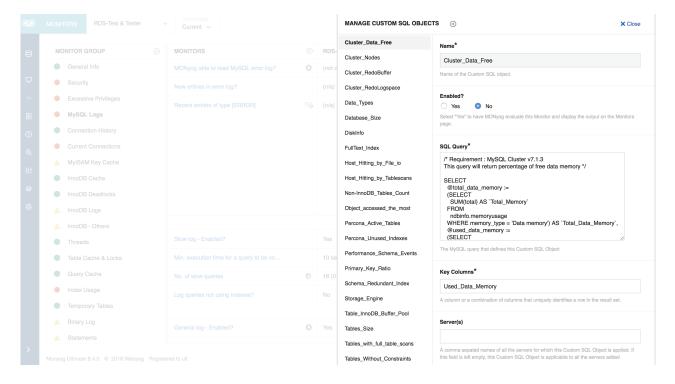


Figure 15: The Manage Custom SQL Objects web page displaying data for the Cluster_Data_Free object.

7.14 FIX PROBLEMS PROACTIVELY WITH HUNDREDS OF MONITORS

SQL Diagnostic Manager for MySQL includes hundreds of monitors that are designed to examine the configuration and security of MySQL and MariaDB servers automatically, identify problems and tuning opportunities, and provides database administrators with specific corrective actions.

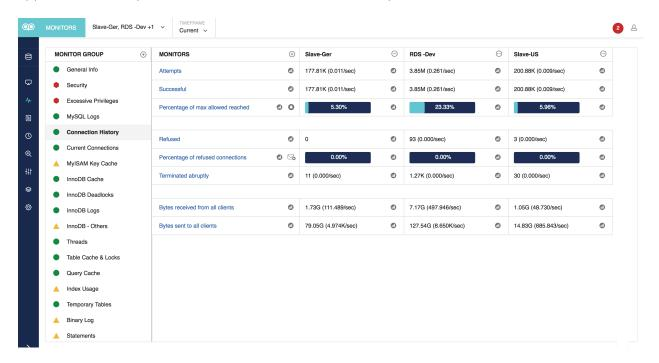


Figure 16: The Monitors web page displaying the Connection History group of monitors.

7.15 USE ADVISOR RULES

The Advisor Rules feature is a set of best practices that enables database administrators to monitor MySQL and MariaDB servers with confidence and to proactively manage the dynamic nature of all of their database servers over time. The Advisor Rules feature monitors all database servers. It notifies database administrators with specific instructions on how to proactively address the problems found to align with the best practices.

7.16 AUTOMATE ADVISOR RULES TO INCREASE PRODUCTIVITY

SQL Diagnostic Manager for MySQL makes database administrators more productive by enabling them to automate each of the Advisor Rules for unattended, around the clock operations. The automation minimizes human errors, improves overall productivity, and lowers the total cost associated with managing MySQL and MariaDB servers.

7.17 RECEIVE PROACTIVE ALERTS

For all the monitors, Advisor Rule violations trigger notification events. SQL Diagnostic Manager for MySQL sends these notifications via simple mail transfer protocol (SMTP), simple network management protocol (SNMP), the collaboration platform Slack, the incident response platform PagerDuty, and the messaging logging standard syslog. It also provides expert advice on the reported problem.

The 'Delayed alert notifications' feature ensures that SQL Diagnostic Manager for MySQL does not send alerts for insignificant events. Define that a problem must have existed for some sample intervals continuously in a row before sending an alert. A global setting for each MySQL and MariaDB server is available from the graphical user interface (GUI).

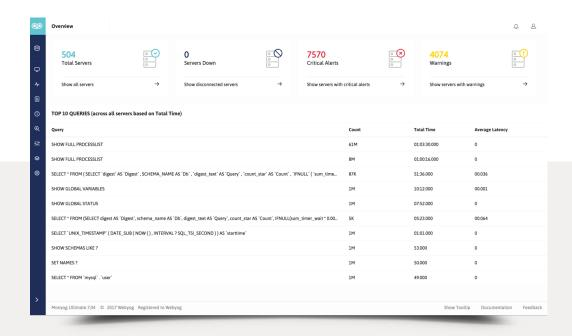
8. CONCLUSION

Serving as a 'MySQL database administrator in a box', SQL Diagnostic Manager for MySQL proactively monitors all of the MySQL and MariaDB servers across the enterprise. It empowers database administrators to address specific problems and tuning opportunities before problems start surfacing. The combination of enterprise visibility, proactive monitoring and expert advice and guidance in problem identification and resolution makes SQL Diagnostic Manager for MySQL the perfect addition for managing and tuning MySQL and MariaDB servers.

SQL DIAGNOSTIC MANAGER FOR MYSQL

Achieve Comprehensive 24/7 MySQL and MariaDB Monitoring

- Monitor in real-time
- Track configuration changes
- Monitor locked and long-running queries
- Monitor Amazon RDS
- Find top 10 SQL queries across servers



START FOR FREE



IDERA, com

877 GO IDERA 464.3372

TWITTER
FACEBOOK
LINKEDIN

twitter.com/Idera_Software facebook.com/IderaSoftware linkedin.com/company/idera-software EMEA +44 (0) 1753 218410 APAC +61 1300 307 211 MEXICO +52 (55) 8421 6770

BRAZIL +55 (11) 3230 7938